



Supply EVOline U-Dock

Examples of supply modules for circuit 1 and 2 (IT circuit Red)

Through the end cap LEFT and / or end cap RIGHT

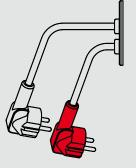




End cap to individually use with cable and end splices.



End cap with cable and plug. Variants available.

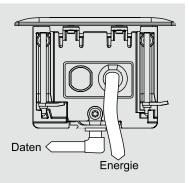


End cap with two cables and plugs. Variants available.



End cap with cable and connectors.

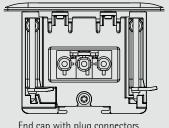
# **EVOline® Frame Dock**



In case of power and data: Power out of the end cap, data out of the bottom of the profile.

The EVOline® Frame Dock offers a lot of new options:

Not only the nearly unlimited variants of combination out of our large module collection, also the multitude of application make the EVOline® Frame Dock to an universal problem solver.

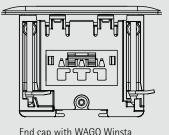


End cap with plug connectors GST 18/3-plug, power input

### EVOline® U-Dock Individual

Just choose the modules and the configuration! With the modular design of EVOline® U-Dock you have the opportunity to customise your model the way you wish.

How to order Page 152-153



End cap with WAGO Winsta plug power input.

# Screw cover



Silver



Black

## **Surface variations**



other surface variations on request.

Silver



Socket modules

Page 200 -219



Data modules

Page 220 - 239



Multimedia modules

Page 240 - 255



Pushbutton and switch modules Page 256 - 261



Protection modules

Page 262 - 265



Selection EV0line® Frame Dock profile Page 155



Empty housing EVOline® Frame Dock

Order number: 9331 2180 0000



Selection EV0line® modules Page 201 - 271



Selection **EVOline®** supply cable Page 220 - 221



3 x socket VDE

Order number: 9330 0090 0000



Supply cable modules

Order number: 9330 2680 0000 9330 8960 0000

Desired end cap with or without mounting tabs, Please specify



Combination module VGA / Audio

Order number: 9330 7920 0000



USB module

Order number: 9330 1040 0000



Data module CAT 6

Order number: 9330 3920 0000

All cable lengths are measured from the connection point and mounting position of the modules in the profile.

Please note for module selection:

the profile number determines the permissible combination of modules and profiles.

No.

**EVOline®** Profile type EVOline® Dock / R-Dock EVOline® U-Dock / Frame Dock 2 **EVOline® Port** 3 **EVOline® Port Lounge** 4 **EVOline® Vertical** 5 EVOline® SubDesk 6 EVOline® Caddy 7 EVOline® FlipTop 8 EVOline® V-Dock 9

Your EVOline® U-Dock Individual

5

Selection EVOline® accessories Page 281 - 287





EVOline®
CableManagement
to protect
your cable
distribution
Page 272- 279

### Ordering information:

After receiving your order a product drawing will be sent to you, that you release with your signature, thus avoiding wrong orders.

Our general conditions of sale apply for all orders. www.schulte.com

Subject to technical changes.

The goods are not marked with EAN-codes.
If required, please order separately.



#### Article

EVOline® Frame Dock SMALL with screw cover.
Aluminium housing three sockets, 60°, 16 A, with contact protection of Germany, Austria \* 3 m supply cable with plug, Power inlet in the back of the profile.





#### Specification

Silver anodized with Black screw cover

**EVOline®** Frame Dock

#### Type

1596 1000 0900

#### EVOline® Frame Dock DATA SMALL

with screw cover.
Aluminium housing
three sockets, 60°, 16 A,
with contact protection of Germany,
Austria\*\* Austria \* 3 m supply cable with plug, two modular couplings for patch cable RJ45 to RJ45, 1:1 interconnected CAT6 shielded.
Power and data inlet in the back of the profile.



Silver anodized with Black screw cover 1596 1000 1000

#### EVOline® Frame Dock MEDIUM

with screw cover. Aluminium housing four sockets, 60°, 16 A, with contact protection of Germany, Austria \* 3 m supply cable with plug, Power inlet in the back of the profile.



Silver anodized with Black screw cover 1596 1000 1200

#### **EVOline® Frame Dock MEDIUM**

with screw cover. Aluminium housing four sockets, 60°, 16 A, with contact protection of Germany, 3 m supply cable with plug, RJ45 to RJ45, 1:1 interconnected CAT6 shielded.

Power and data inlet in the back of the profile.



Silver anodized with Black screw cover 1596 1000 1300

# **EVOline® Frame Dock Individual**

Article Picture Specification Type

# Just combine the modules in the basic profile of your choice!

Thanks to the modular design of the EVOline® U-Dock, you have the option to compile an individual model according to your wishes.

More information about "How to order EVOline<sup>®</sup>" See pages 152-153

**Empty housing EVOline® Frame Dock** Aluminium housing



Silver anodized with Black screw cover

9331 2180 0000

Silver anodized with Black screw cover

9331 2550 0000